

Improving grants management

Report 2: 2022–23



Better public services

As the independent auditor of the Queensland public sector, including local governments, the Queensland Audit Office:

- provides professional audit services, which include our audit opinions on the accuracy and reliability of the financial statements of public sector entities
- provides entities with insights on their financial performance, risk, and internal controls; and on the efficiency, effectiveness, and economy of public service delivery
- produces reports to parliament on the results of our audit work, our insights and advice, and recommendations for improvement
- supports our reports with graphics, tables, and other visualisations, which connect our insights to regions and communities
- conducts investigations into claims of financial waste and mismanagement raised by elected members, state and local government employees, and the public
- shares wider learnings and best practice from our work with state and local government entities, our professional networks, industry, and peers.

We conduct all our audits and reports to parliament under the *Auditor-General Act 2009* (the Act). Our work complies with the *Auditor-General Auditing Standards* and the Australian standards relevant to assurance engagements.

- Financial audit reports summarise the results of our audits of over 400 state and local government entities.
- Performance audit reports cover our evaluation of some, or all, of the entities' efficiency, effectiveness, and economy in providing public services.

Learn more about our publications on our website at www.qao.qld.gov.au/reports-resources/fact-sheets.

The Honourable C Pitt MP Speaker of the Legislative Assembly Parliament House BRISBANE QLD 4000

19 July 2022

This report is prepared under Part 3 Division 3 of the Auditor-General Act 2009.

Karen Johnson

Acting Auditor-General

© The State of Queensland (Queensland Audit Office) 2022.

The Queensland Government supports and encourages the dissemination of its information. The copyright in this publication is licensed under a Creative Commons Attribution-Non-Commercial-No Derivatives (CC BY-NC-ND) 4.0 International licence.

To view this licence visit https://creativecommons.org/licenses/by-nc-nd/4.0/

Under this licence you are free, without having to seek permission from QAO, to use this publication in accordance with the licence terms. For permissions beyond the scope of this license contact copyright@gao.qld.gov.au

Content from this work should be attributed as: The State of Queensland (Queensland Audit Office) *Improving grants management* (Report 2: 2022–23), available under <u>CC BY-NC-ND 4.0 International</u>

Cover image is a stock image purchased by QAO.

ISSN 1834-1128

Contents

Repo	ort on a page		
1.	Recommendations	2	
2.	Grant funding in Queensland	5	
3.	Grants management in Queensland	14	
Appe	endices	26	
A.	Entity responses	27	
B.	How we prepared this audit brief	38	

Report on a page

In 2020–21, Queensland Government entities distributed \$2.8 billion in grants – to community groups, local governments, businesses, and others – to support the objectives and priorities of the government. This report provides insights into where Queensland Government grants go.

It also analyses the strengths and weaknesses of the internal controls (people, systems, and processes) used by 5 departments in managing 8 grant programs. We selected the departments based on the size and risks of the grants they manage.

Clearer information about grants is needed

Each year, departments, and the Queensland Reconstruction Authority, publish information on grant expenditure on the Queensland Government's Open Data website, including who received funding, where (geographically) it was spent and what it was for. This is partly for transparency and accountability, and partly so people can understand what funding is going to their local communities.

The government could do more to make grant information more user friendly and accessible, with an interactive dashboard. With the dashboard comes the opportunity to learn what is important to the public, so departments can focus on making that data complete and accurate. This will allow the information to be published more regularly in future, making it more timely and useful.

The quality of grants management processes varies

The departments in charge of the 8 grant programs have demonstrated at least basic competency in managing them. Some have improved their processes over time to reflect better practice. In these instances, departments have achieved improved efficiency by automating processes. We found that older grant programs (which have had longer to improve their internal controls) tend to have more efficient and effective systems and processes than those of more recent duration.

For all 8 of the programs, departments have developed and applied clear eligibility guidelines in considering applications for grants, and have consistently assessed applications against the published criteria.

Departments need to improve how they identify and manage the risks associated with specific grants. They must be able to demonstrate that their design of grant programs takes the risks into account. This will help them to be efficient and to deliver better outcomes for the community.

Some departments have collaborated on projects to share knowledge on grants management and build capability across the government. It is a good start, and if the initiative expands across the government to more departments, there are real opportunities to build greater consistency, workforce flexibility, and economies of scale.

Departments need to measure grant programs better

While all grant programs use a range of metrics (for example, applicant numbers, budget spent, or the number of jobs created), more needs to be done to objectively measure the performance of the recipients and the outcomes of the program. Measures also need to be in place to alert departments early in the process if grants are at risk of not achieving their targets until it is too late.

Departments need to implement strong performance measures when establishing grant programs. Without them, it is not easy to know how effective the grant is and what decisions need to be made about future funding allocations or whether programs should be discontinued or modified.



1. Recommendations

We make the following 8 recommendations in this report:

Queensland Treasury should reassess developing an interactive tool to provide useful information on grants

REC 1

We recommend Queensland Treasury reassess the costs and benefits of developing an interactive dashboard for the public using the *Queensland Government Investment Portal* – *Expenditure Data*. The interactive dashboard could then be monitored to better understand the information needs of users and what data should be collected and published in the future.

All departments should provide explanations for why information has been omitted

REC 2

Queensland Treasury should update the instructions sent to agencies on preparing grant information for publication on the Open Data website as part of the *Queensland Government Investment Portal – Expenditure Data*, to require agencies to explain why mandatory information has not been provided for some grants. Examples of appropriate exclusions should be included in the instructions. The explanation should then be published with the grant information.

All departments and the Queensland Reconstruction Authority (agencies) should improve their collection and checking of grant information to ensure published information is complete

REC 3

When agencies initially assess grant applications, we recommend they collect all information that is required to be published on the Open Data website as part of the *Queensland Government Investment Portal – Expenditure Data*.

We also recommend agencies check the completeness of grant information provided to Queensland Treasury for publishing to ensure there is no missing information.

All departments should self-assess their grant management processes against the Queensland Audit Office's maturity model and report the outcome of the self-assessment to those charged with governance

REC 4

All departments should use the grants management maturity model available on our website to self-assess the strengths and improvement opportunities of their grant programs. The result of the maturity assessment should be reported to audit committees or other relevant oversight bodies.

Where the results do not meet performance expectations, a plan should be developed and implemented to strengthen internal controls over a specific period. This should include working closely with other departments on whole-of-government grants initiatives.



The Department of State Development, Infrastructure, Local Government and Planning should lead improvements in grants management across government

REC 5

The Department of State Development, Infrastructure, Local Government and Planning should work with other departments to:

- formalise and expand the deputy director-general advisory group to enhance the oversight of grants management initiatives and enable the sharing of learnings across the Queensland Government. This may involve establishing other departments as the leads for grants in different sectors, while maintaining central oversight
- establish an overall project plan with clear milestones and performance measures, and with regular reporting against the plan to the deputy director-general advisory group
- develop consistent processes including standardised templates, governance frameworks, acquittal processes and other grant documentation that can be adopted and tailored by other departments as they establish new grant programs
- facilitate access to a common information technology system (or suite of systems) for grants management across government that departments can access when procuring a new grants management system
- develop skilled grants management staff who can be called on as needed.

All departments should enhance risk management of grants

REC 6

We recommend all departments assess the risks of grant programs from the perspective of:

- performance the risk of decisions not being based on complete and accurate information, or of not achieving program objectives and therefore department or government objectives
- finance the risk of insufficient funding, or of fraud or error
- compliance the risk of not complying with relevant legislation, of not obtaining appropriate approvals, or of conflicts of interest not being appropriately managed
- operations the risk of staff not being available to assess applications promptly and appropriately.

All departments should document these risks in a register, identify the individuals who will be responsible for ensuring the risks are appropriately addressed, and clearly outline the actions required to address the risks and how they will be monitored.

All departments should enhance the acquittal of grants

REC 7

We recommend all departments enhance the acquittal of grants by:

- · assessing if existing acquittal processes address the risks in the grant program
- implementing online systems for recipients to submit grant acquittals
- automating the monitoring of grant acquittals and of outstanding deliverables
- obtaining sufficient evidence to demonstrate if the grant was used according to the funding agreements before making further instalments.



All departments with significant grant programs should develop and implement stronger key performance measures to better monitor grant program performance and outcomes

REC 8

We recommend all departments with significant grant programs ensure they develop and periodically monitor key performance metrics to measure:

- their performance in delivering a grant program
- the achievement of milestones and deliverables by grant recipients
- the grant program's ability to achieve outcomes.

For similar programs across government, consistent performance metrics should be developed, to enable benchmarking across government. This will support ongoing improvements in the efficiency and effectiveness of grant programs.

Reference to comments

In accordance with s. 64 of the *Auditor-General Act 2009*, we provided a copy of this report to relevant entities. In reaching our conclusions, we considered their views and represented them to the extent we deemed relevant and warranted. Any formal responses from the entities are at <u>Appendix A</u>.

2. Grant funding in Queensland

The Queensland Government provides grants and other funding – to community groups, local governments, businesses, and others – to support the objectives and priorities of the government. This chapter provides insights into where the grant funding goes and what the money is used for.

In analysing grant expenditure to provide these insights, we also identified ways in which the Queensland Government could share more useful information about how it spends this money.

Chapter snapshot

\$2.8 billion

in grant payments published on Open Data (the Queensland Government's information-sharing website) in 2020–21.

\$11.7 billion

in grant expenses in 2020–21 (including Australian Government grants passed on to Queensland recipients that are not reported on Open Data).



Areas that need improvement

Collecting and checking the grant-related information published on Open Data.



Areas receiving the most funding

Most grants are provided for education, disability support, and transport.

Grant program highlights in 2020-21



There were 17,028 grant recipients, with an average grant per recipient of \$166,227.

While most (94%) payments for grant programs are lower value (that

grants.

This presents an opportunity for efficiencies through risk management and automation of

is, under \$100,000), they make up

only 10% of total expenditure on



The average amount of grants spent per person in the Queensland population in 2020–21 was \$542.

Regions that have received infrastructure funding (for example, for fixing roads and bridges after a natural disaster) have a much higher per-person average.

Overview of Queensland's grant expenditure

processes.

In 2020–21, 52 entities across the Queensland Government recorded \$11.7 billion in grant expenses, including 21 core departments and 46 other entities. Figure 2A provides a summary of the grants provided by the 6 entities with the largest grant expenses in the Queensland Government in 2020–21.



Figure 2A Top 6 Queensland Government entities' grant expenses in 2020–21



Department of Education

including \$3,176 million passed to non-state schools

To improve education outcomes in the community, through staffing support and learning materials at kindergartens and schools.



Department of Seniors, Disability Services and Aboriginal and Torres Strait Islander Partnerships

including \$1,977 million in National Disability Insurance Scheme grants

To enhance access to services and improve the lives of seniors, carers, people with disability, and Aboriginal and Torres Strait Islanders.



Department of State Development, Infrastructure, Local Government and Planning

including \$505 million passed to local governments

To drive economic growth and priority industry sectors and support local infrastructure development.

\$1,083 mil.

Department of Employment, Small Business and Training

including \$579 million in vocational education and training and \$334 million to public training providers

To grow and adapt small businesses and connect Queenslanders to employment and learning opportunities.

\$983 mil.

Queensland Treasury

including **\$263 million** and **\$183 million** respectively for the Commonwealth Home Builder Grant and First Home Owners Grant

To grow Queensland's economy and create jobs in line with the COVID-19 economic recovery priorities and its longer-term strategy.

\$677 mil.

Queensland Reconstruction Authority

including \$452 million in Natural Disaster Relief and Recovery Arrangements passed to local governments

To improve the resilience of Queensland communities and facilitate locally led natural disaster recovery.

Source: Compiled by the Queensland Audit Office from the 2020–21 Report on State Finances of the Queensland Government – 30 June 2021.

Detailed information on grants is published on Open Data

Governments must share timely and reliable information about the grants they award. Members of the public will only have confidence in the quality and integrity of the grants process if they see it as open and honest. Each year, Queensland Government departments and the Queensland Reconstruction Authority publish information on funding provided for frontline services and grant programs on the government's Open Data website.

DEFINITION

Open Data

The Queensland Government Open Data Policy Statement commits to making important data freely available for anyone to easily access, use, and share. It is intended to foster transparent and accountable government, and support better service delivery. Each department is required to develop and publish its own Open Data strategy and data release schedule.

The *Grants, frontline service procurement and other assistance data policy* (part of the Queensland Government Enterprise Architecture) supports the objectives of the Open Data policy statement. It is intended to provide a consistent approach to reporting and publishing grants, frontline service procurement, and other assistance information, by defining the data to be collected.

In accordance with this policy, Queensland Treasury collects information on grant expenditure from departments and the Queensland Reconstruction Authority. The Queensland Reconstruction Authority, while not a department, is required to publish information on the Open Data website due to the significant grants it provides after natural disasters. This information is published once a year on the Open Data website as part of the *Queensland Government Investment Portal – Expenditure Data*.

The information published for grants includes:

- name of the grant program and its purpose
- name of the funding agency (the agency responsible for the grant the department or the Queensland Reconstruction Authority)
- · information about recipients
- · local government area where the grant program is delivered
- amount paid
- · start and end dates for the grant.

Of all the expenditure published on Open Data for 2020–21, the funding agencies classified \$2.8 billion as grants. This information is different to that reported in their financial statements and summarised in Figure 2A, because it reflects cash payments, while financial statements are prepared under a different accounting method.

Open Data also excludes grants that are paid on behalf of other entities, for example Australian Government grants of \$3.7 billion for non-state schools and local governments (which pass through Queensland Government entities before they reach their intended recipients). We have used Open Data to provide the following insights, as it has detailed information about who received grant funding and for what purpose, and where the recipients are located.

We have presented the grants information gathered for this report on an interactive map of Queensland available on our website at www.qao.qld.gov.au/reports-resources/interactive-dashboards. Readers can use this to explore and compare information on grants, and to access extra information we consider relevant to understanding the local context for specific grants.



Health and

Recipients of Queensland Government grants per Open Data

Figure 2B details the distribution of the \$2.8 billion in grants – by sector and recipient type.

Figure 2B Open Data grant payments – by sector and recipient type

		Transport	Employment	Communities	Education	safety	Others	Total
		#				入		•••
•	Grants paid	\$845 mil.	\$709 mil.	\$638 mil.	\$414 mil.	\$134 mil.	\$90 mil.	\$2,830 mil.
Recipient type	Local governments	92.5%	40.2%	46.9%	0.1%	3.4%	32.3%	49.5%
	Community groups	0.6%	12.2%	44.4%	32.6%	56.2%	35.4%	21.8%
	Businesses	5.7%	40.9%	4.5%	10.9%	3.6%	16.0%	15.2%
	Queensland Government entities*	0.1%	3.6%	2.4%	51.6%	18.3%	-	9.9%
	Other government entities**	0.8%	2.5%	0.9%	4.8%	18.5%	1.0%	2.6%
	Individuals	0.3%	0.6%	0.9%	0.002%	-	15.3%	1.0%

Notes: *Queensland Government entities are those included in the 2020–21 Report on State Finances of the Queensland Government – 30 June 2021. **Other government entities include other state entities (for example, universities) and Australian Government entities

Source: Compiled by the Queensland Audit Office based on information on the Queensland Government's Open Data website.

The largest Queensland Government grant programs paid to entities outside the state government included:

- \$452 million to restore public infrastructure impacted by natural disaster mostly to local governments
- \$200 million for construction work on transport infrastructure mostly to local governments
- \$161 million for kindergarten and long day care services mostly to community groups
- \$144 million to mitigate the impact of the waste levy on households to local governments
- \$139 million to support economic recovery projects following COVID-19 to local governments
- \$100 million to support employment impacted by COVID-19 mostly to businesses.

Queensland Government entities received nearly 10 per cent of total grant funding. This was mostly for TAFE Queensland (\$202 million) and included contributions towards its higher operating costs as a public training provider.

Regions that have received Queensland Government grants

Recipients of grant funding are located across Queensland. The distribution of grants across the state can be analysed in different ways, depending on the purpose for which grant funding is provided. Grant funding often reflects the size of the local population, but also the needs of the community.

Figure 2C compares the total grants paid, and the average paid per person in a region.



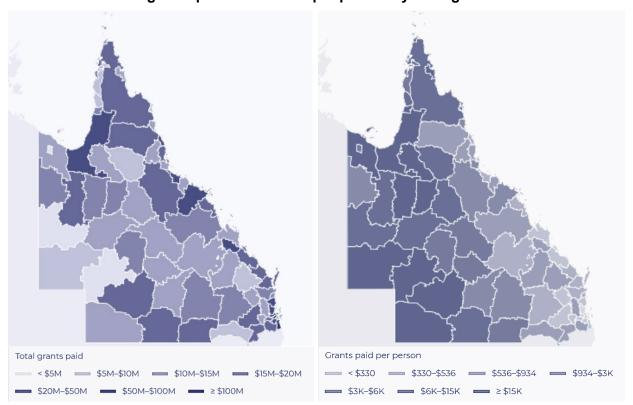


Figure 2C Location of grants paid in total and per person by local government area

Note: This regional analysis excludes funding that was provided for services over multiple local government areas or statewide (\$625.4 million – 22.1 per cent of grant funding), as well as funding that was provided interstate or considered not applicable for assigning to a local government area (\$30.9 million – 1.1 per cent of grant funding).

Source: Compiled by the Queensland Audit Office based on information on the Queensland Government's Open Data website and on population data from the Australian Bureau of Statistics.

South East Queensland received 32.5 per cent of grants, with 73 per cent of Queensland's population living in this area. These grants had a strong community focus, including programs relating to sport and recreation facilities, kindergarten programs, and arts initiatives. A lot of programs also had an employment and education focus, including for training schemes and COVID-19 assistance packages.

Regions outside of South East Queensland received 44.3 per cent of grants, with most grants going to Townsville, Whitsunday, and Cairns. Most grants in Townsville and Cairns were for employment purposes, including COVID-19 assistance packages. These regions have the largest populations outside of South East Queensland. They were significantly impacted by COVID-19 restrictions, with 20 per cent of the workforce associated with retail trade, accommodation, and food services. Whitsunday received the largest share of natural disaster funding following Cyclone Debbie in March 2017.

Some grants are provided for statewide purposes (for example, contributions to public training providers), or to benefit multiple regions. These represented 22.1 per cent of total grants.

The average amount of grant paid across the state was \$542 per person. Sixteen local government areas received more than \$10,000 in grant funding per person. The average population in these areas was 719 people, and funding was usually for high dollar value infrastructure projects, often after a natural disaster or to support economic development in a region.

Opportunities for efficiencies in grants management

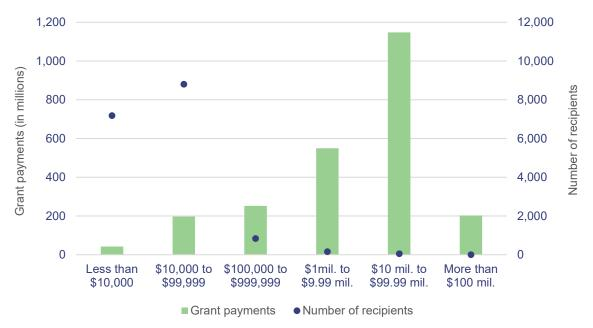
In 2020–21, the Queensland Government provided grants ranging from a few thousand dollars to hundreds of millions.



Figure 2D shows that most individual grants paid were less than \$100,000. There were 15,982 recipients of these lower value grants, and they received a total of \$239.1 million in grants, or an average grant of \$14,961. A much smaller number of individual grants of over \$100,000 were paid – 1,046 recipients received a total of \$2.2 billion, or an average grant of \$2.1 million.

Overall, 94 per cent of recipients received 10 per cent of the total grant funding for 2020-21.

Figure 2D
Grant payments by dollar value and number of recipients



Note: This analysis excludes funding of \$439.5 million (15.5 per cent) that did not specify the recipient.

Source: Compiled by the Queensland Audit Office based on information on the Queensland Government's Open Data website.

Each program has different risks, with the level of risk influenced by the dollar value of grants, the number of recipients, and other factors including the nature of the grant and speed of delivery.

For example, if a grant for millions of dollars is awarded to construct an asset, it is important that:

- the asset has been appropriately designed so it will be compliant with local building regulations and achieve the intended benefits for the community
- the project has been accurately costed so it can be delivered within budget
- the recipient has the skills and experience to manage such a large project.

It is likely the project will be delivered over several years, and grants management staff will monitor the progress of the project and compliance with the grant agreement. While these grants are low in number, they represent a high proportion of total funding, with risks that need to be carefully managed throughout the grant program.

In contrast, a different grant may provide a consistent amount of funding to all concession card holders to subsidise the cost of a community activity. Applicants will need to provide sufficient evidence of their eligibility to claim the grant up front, but the ongoing risks are lower. For this reason, there is greater opportunity to automate this type of grant, increasing efficiency.

Entities need to understand the risks and opportunities of each grant, so they can appropriately design the program. This includes ensuring their processes are as efficient as possible, so the costs of administration do not exceed the benefit provided to the community.



Entities also need to be mindful of the cost of administration for grant recipients. While 89 per cent of grant recipients only received a grant from one funding agency, the remaining 11 per cent received grants from between 2 and 12 agencies. This was worst for councils, which on average received grants from 8 agencies. The Department of State Development, Infrastructure, Local Government and Planning has a model that recognises this and aims to reduce the impact on councils of different grant processes being followed by agencies.

However, there is no such process for the rest of government. On average, Queensland universities received grants from 5 funding agencies, but one engaged with up to 8 agencies. Nearly 200 community groups received grants from at least 3 funding agencies, and one engaged with up to 12 agencies. This was exacerbated by continued government restructuring, as highlighted in *State entities 2021* (Report 14: 2021–22).

Chapter 3 explores other opportunities for efficiency in processes for managing grants, as well as the use of efficiency and effectiveness performance measures.

Some important information has not been published on Open Data

Queensland Treasury provides funding agencies with instructions on how to prepare information for Open Data. The instructions explain the mandatory fields (for example, funding agency, program title, purpose, and category) and optional fields (such as sub-program title, and the opening and closing dates). It also explains how to check and approve the information. Each agency's chief financial officer or their delegate is required to approve the information. Queensland Treasury relies on this process and does not do any further checks over the completeness or accuracy of the information provided by agencies before it publishes it on the Open Data website.

We found the grant information systems used by agencies have not always collected information in the format required. In these instances, agencies used their judgement to determine when to combine and allocate funding into different categories, such as the geographical area in which the program is delivered. In some instances, agencies have left several information fields blank, or provided data that was not fully compliant with Queensland Treasury's requirements.

Figure 2E shows our analysis of the quality and completeness of the information on the Open Data website.

Figure 2E
Data quality of mandatory grant expenditure information fields on Open Data

Information with good data quality	Per cent of information complete	Information with poor data quality	Per cent of information complete
Funding agency	100%	Legal entity name of the recipient	84%
Purpose	100%	Australian Business Number (ABN)	84%
Category	100%	Legal entity postcode	83%
Funding use – capital (to construct assets) or operational	100%	Postcode where the program is delivered	74%
Program title	99%	Funding start date and funding end date	40%
Local government area where the program is delivered	99%		

Source: Compiled by the Queensland Audit Office based on information on the Queensland Government's Open Data website.



In total, agencies reported the legal entity name of 17,028 recipients; but did not do so for 40 programs (worth \$439.5 million). In some instances, this was because payments had been made to individuals, and this information was legitimately withheld to maintain their privacy, but this was not always the case.

The lack of information on some grant programs could limit agencies' ability to check for overlapping funding to the same recipient for the same purpose. According to Queensland Treasury's *Financial Accountability Handbook*, relationships with other funding bodies, and information-sharing on programs with shared objectives, are essential elements of grants management.

The Open Data website is also an important way for the public to obtain consistent information about the grants that have been awarded and paid by the Queensland Government. Where this information is not complete, it may reduce the public's confidence in the quality and integrity of the grants process. It may also limit the ability of businesses and community groups (including those who have previously applied for grant funding or may do so in the future) to understand what grants the government has provided, and how they can apply for future funding and work with government in their service delivery.

Opportunity to rationalise data collected and improve public use of it

We found most funding agencies were concerned about the resources and time required to prepare the information. They expressed interest in having a better understanding of what the public finds useful and in knowing whether users need all the mandatory or optional data currently required for the Open Data website.

The Department of Communities, Housing and Digital Economy collates statistics on users' interactions with information on the Open Data website. The website has a low number of visitors and downloads. This indicates potential users (including the public, grant recipients, and other departments that manage grants) do not know the information is available, do not find it useful, or do not find it easy to access or read.

The presentation of expenditure information on the Open Data website has evolved since it was first published in 2012. In 2018, it changed to its current form, being direct access to the raw data. This followed engagement with existing users, which indicated their needs could be met with access to this data, which would enable them to export and present it to meet their own requirements.

However, the way information is consumed has changed since 2018. Given the importance of community trust in grant processes – and the key role accurate and readily available information plays in achieving this – more needs to be done to ensure the most useful data is provided and widely accessed.

An interactive dashboard (a graphical summary with which users can interact to select different types of information in varying degrees of detail) could make the information on grants more accessible and useful. The dashboard could also enhance the link between the Queensland Government Grants Finder (which explains the assistance that is available) and the funding that is awarded.

The dashboard could clarify what information is of most relevance to people. This would allow agencies to better focus their attention on collecting and checking relevant data to make sure it is complete. A more efficient process could also allow the information to be published more regularly than once a year, making it more timely and useful.

Recommendation 1

Queensland Treasury should reassess developing an interactive tool to provide useful information on grants

We recommend Queensland Treasury reassess the costs and benefits of developing an interactive dashboard for the public using the *Queensland Government Investment Portal – Expenditure Data*. The interactive dashboard could then be monitored to better understand the information needs of users and what data should be collected and published in the future.



Recommendation 2

All departments should provide explanations for why information has been omitted

Queensland Treasury should update the instructions sent to agencies on preparing grant information for publication on the Open Data website as part of the *Queensland Government Investment Portal – Expenditure Data,* to require agencies to explain why mandatory information has not been provided for some grants. Examples of appropriate exclusions should be included in the instructions. The explanation should then be published with the grant information.

Recommendation 3

All departments and the Queensland Reconstruction Authority (agencies) should improve their collection and checking of grant information to ensure published information is complete

When agencies initially assess grant applications, we recommend they collect all information that is required to be published on the Open Data website as part of the *Queensland Government Investment Portal – Expenditure Data*.

We also recommend agencies check the completeness of grant information provided to Queensland Treasury for publishing to ensure there is no missing information.

3. Grants management in Queensland

Many Queensland Government entities manage grants, and each has its own practices. This chapter analyses the internal controls (people, systems, and processes) used to manage grants across 5 departments. We selected them based on both the dollar value and risk of their grant programs. We did not just focus on the high dollar value programs highlighted in Chapter 2.

Chapter snapshot

We assessed 8 grant programs run by 5 departments

Ignite Ideas Fund
Growing Tourism Infrastructure

Queensland Kindergarten Funding Scheme

Back to Work



Skilling Queenslanders for Work

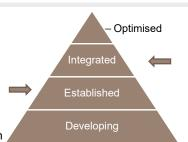
Active Restart Infrastructure Recovery Fund

Regional Recycling Transport Assistance Package

Jobs and Regional Growth Fund

Of the grant programs we assessed, 50 per cent had been managed at a level of basic competency,

which means legislative requirements were met, or any risks associated with the grants were managed.



50 per cent of grant programs had improved their internal controls beyond basic competency,

but there is still room to improve their efficiency and effectiveness.

Areas that need improvement across government

- Implementing common processes and information technology systems across entities to enable economies of scale and workforce flexibility
- Exploring opportunities for automation of processes, including checking eligibility and assessing applications
- Sharing learnings of better practice and expertise across government
- Using stronger performance measures to assess the efficiency and effectiveness of grant programs.

Areas for improvement in individual programs

- Enhancing identification of risks and implementing internal controls to address
- Providing better complaints and appeal processes for grants programs
- · Improving acquitals reporting and monitoring of how funds were spent.

Strengths in • individual grant • programs •

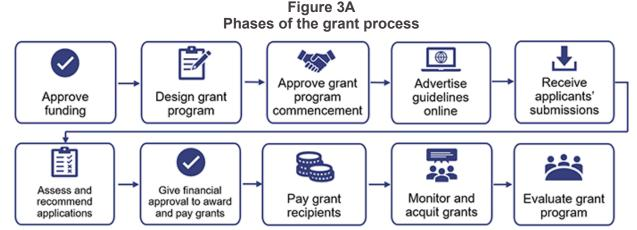
- Establishing clear roles and responsibilities in framework documents
- Providing potential applicants with clear eligibility guidelines and information
- Approving grants consistent with those assessed as most deserving.

The grants management process

Grants can be awarded in 3 ways:

- on the basis of demand all applications are approved if eligibility criteria are met
- on the basis of competition applications are assessed according to selection criteria set by the
 department. Departments only recommend those applicants who best meet the criteria for grant
 funding. A degree of subjectivity is involved in the assessment of the applications
- through direct payments grants are awarded without application. This can include election commitments or significant projects involving other levels of government.

All grant programs have similar (but not identical) phases, as shown in Figure 3A.



Source: Compiled by the Queensland Audit Office.

Most departments we reviewed have appropriate grants management processes, but there is room to improve

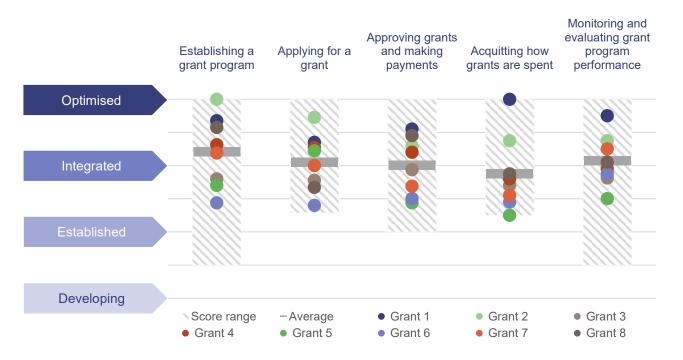
Public sector entities must have effective internal controls to achieve maximum benefit from the grants they award. The controls should ensure the entities are accountable, transparent, and neutral in decision-making, while achieving value for money.

We developed a model to measure the maturity (the increase in efficiency and effectiveness) of the internal controls departments have used to manage the 8 grant programs we assessed. The model includes 35 questions across 5 grant processes. Figure 3B summarises the results, showing:

- the average result from these questions for each grant program as a coloured dot
- the lowest and highest results for individual questions within each process across all grant programs as a shaded range (score range)
- the average result for each grants process as a solid line (average).



Figure 3B
Grants management maturity rating for 8 grant programs



Source: Compiled by the Queensland Audit Office.

DEFINITION

We use 4 levels of maturity, which are defined as:

- developing an entity does not have this control, or it is not operating effectively, so the identified risk (the risks specific to a particular grant) is not managed
- established an entity shows basic competency in this area, so legislative requirements are met, or the identified risk is managed
- integrated an entity is developed in this area or regularly demonstrates this, so controls
 work together to respond to the identified risk; however, the efficiency or effectiveness of
 controls could still be improved
- optimised the entity consistently demonstrates this control and is a leader of best practice in this area.

We assessed the average maturity of the 8 grant programs as 'established' to 'integrated' and considered some parts of the process as 'optimised'.

We found the grant approval and acquittal processes were the least mature aspects of grants management. These areas are important in demonstrating impartiality in approving grant allocations and, at the other end of the process, in ensuring grants have been used appropriately and have delivered the desired results.



Recommendation 4

All departments should self-assess their grant management processes against the Queensland Audit Office's maturity model and report the outcome of the self-assessment to those charged with governance

All departments should use the grants management maturity model available on our website to selfassess the strengths and improvement opportunities of their grant programs. The result of the maturity assessment should be reported to audit committees or other relevant oversight bodies.

Where the results do not meet performance expectations, a plan should be developed and implemented to strengthen internal controls over a specific period. This should include working closely with other departments on whole-of-government grants initiatives.

Building greater consistency and flexibility in grants management

For the 8 grant programs across the 5 departments, 4 different information technology systems and one spreadsheet were used for grants management. The systems had varying functionality, and some required expertise that is not easily transferred to other systems.

Not surprisingly, the number and variety of different systems affects the consistency of processes across government and the ease with which information can be collected and published on the Open Data website.

It can also limit workforce mobility (the ability to move staff around) to meet rapid demand for large-scale programs, such as disaster relief funding or COVID-19 financial support. Implementing these grant programs quickly can be challenging. The administering entities need to balance the urgency of providing funding to those in need, with ensuring the program is accountable and efficient in distributing funds.

The Rapid Relief Grant Capability Project was developed to make it easier to quickly deliver these sorts of grant programs. The Department of Agriculture and Fisheries led this project and the grants administration working group as part of the Queensland Government's Savings and Debt Plan. The project involved various Queensland Government entities, with the intent of sharing knowledge and building capability across government.

It identified the need for better planning for a 'surge' workforce to quickly meet demand. Other initiatives included standardising templates and eligibility criteria, clarifying governance arrangements, and developing a guide for program delivery. The project also explored opportunities for automation of processes and shortlisting of technology solutions.

Other projects are also underway. The Department of State Development, Infrastructure, Local Government and Planning has developed a new *Grants to Local Government Model*. The model is simple, adaptable and designed to make it easier for councils to apply for grants, deliver projects and report on progress. The department is also commencing a project to improve grant maturity across government. The project includes an advisory group with several deputy directors-general from departments that provide economic and financial assistance grants.

These projects are an important step towards building greater consistency, economies of scale, and flexibility.

In our recent report on *Enhancing government procurement* (Report 18: 2021–22), we identified several areas where effective government procurement can deliver better value for money and savings across government. Collective negotiations at a whole-of-government level could deliver a better deal for a common information technology system that could be licensed across the Queensland Government.

Clear leadership and accountability are needed to fully realise the benefits of these projects across government. The Department of State Development, Infrastructure, Local Government and Planning is well positioned to fill this role, given the volume and value of its grants programs and its recent initiatives to improve grants management within the Queensland Government.



Recommendation 5

Department of State Development, Infrastructure, Local Government and Planning should lead improvements in grants management across government

The Department of State Development, Infrastructure, Local Government and Planning should work with other departments to:

- formalise and expand the deputy director-general advisory group to enhance the oversight of grants management initiatives and enable the sharing of learnings across the Queensland Government.
 This may involve establishing other departments as the leads for grants in different sectors, while maintaining central oversight
- establish an overall project plan with clear milestones and performance measures, and with regular reporting against the plan to the deputy director-general advisory group
- develop consistent processes including standardised templates, governance frameworks, acquittal
 processes and other grant documentation that can be adopted and tailored by other departments as
 they establish new grant programs
- facilitate access to a common information technology system (or suite of systems) for grants management across government that departments can access when procuring a new grants management system
- develop skilled grants management staff who can be called on as needed.

Establishing a grant program

In establishing a grant program, entities identify the key aims of the program and design a governance structure to monitor and manage the process and outcomes. The roles and responsibilities of all parties should be clearly established up front.

Figure 3C shows the strengths and the areas for improvement we identified in the establishment of the 8 grant programs we assessed.

Figure 3C
Strengths and areas for improvement in establishing grant programs

Establishing a grant program Setting grant program objectives Assessing risks and developing responses Assigning governance and accountability Developing program guidelines and eligibility

Strengths identified

- Framework documents detailed roles and responsibilities, providing clear accountability.
- Potential applicants had access to clear eligibility guidelines, checklists, and materials.

Areas for improvement

- Identifying relevant risks, assigning responsibility for risks to individuals, and implementing actions to address risks.
- Enhancing performance measures and actively monitoring the results.
- Collaborating across departments to maximise benefits and reduce duplication.

Source: Compiled by the Queensland Audit Office from our maturity model assessment of 8 grant programs.

All grant programs we assessed had established clear roles and responsibilities and had published information on the grant program for potential applicants.

It is also important in establishing the grant program that departments identify what the program is intended to achieve and how they will measure its success. This could be improved, and is explored later in the chapter, under 'Monitoring and evaluating grant program performance'.



Only one grant program had strong collaboration with other Queensland Government entities, as it was part of a broader Queensland Government initiative. If they do not collaborate, different departments may provide multiple programs with a similar objective. This dilutes the benefits obtained from individual programs, and duplicates administrative processes and costs – both for government and the grant applicants.

Risk management was the area in which departments could improve the most, so we have explored that further here.

Identifying the risks of each grant program and implementing action plans to address them

The design of a grant program depends on what it is intended to achieve. Entities must clearly define the objectives of the program and comprehensively assess the risks of not achieving those objectives. This will affect how the program is advertised, whether funding is available to all eligible applicants or only those who best meet the criteria, whether grant recipients need to report back on how they spend the grant, and how grant program performance will be monitored.

In the case of rapid response programs (which need to be established at short notice due to an urgent need), it is especially important to understand the risks that may need to be accepted because of the speed with which the program is rolled out. For example, if payments need to be made quickly, extensive checking of eligibility would slow down the payment process. Alternatively, departments may decide to automate more aspects of the eligibility assessment, including by collaborating with other Queensland Government entities to share data.

If departments understand the risks associated with a rapid response program, they can reflect this in their design of the eligibility criteria. While this may mean they pay a small number of people who were not within the scope of the grant program, it will also mean they can assess the criteria quickly and easily – delivering the desired outcome more efficiently. This risk may be acceptable for grant programs with individual grant payments of a small dollar value, but it will not be for those with a higher dollar value. Departments may then need more checks in place to reduce the risk.

All the grant programs we assessed had documented some risks in a register. However, they had not always consistently recorded all relevant risks or identified the people responsible for ensuring the risks are appropriately managed. Nor had they always clearly outlined the actions required to address the risk, or actively managed and monitored those actions.

Recommendation 6

All departments should enhance risk management of grants

We recommend all departments assess the risks of grant programs from the perspective of:

- performance the risk of decisions not being based on complete and accurate information, or of not achieving program objectives and therefore department or government objectives
- finance the risk of insufficient funding, or of fraud or error
- compliance the risk of not complying with relevant legislation, of not obtaining appropriate approvals, or of conflicts of interest not being appropriately managed
- operations the risk of staff not being available to assess applications promptly and appropriately.

All departments should document these risks in a register, identify the individuals who will be responsible for ensuring the risks are appropriately addressed, and clearly outline the actions required to address the risks and how they will be monitored.



Applying for a grant

Efficient and effective grant application processes promote a grant program to eligible applicants. They also make it easy for applicants to apply and departments to assess applications against the pre-determined eligibility criteria of the grant. The selection process must follow the published guidelines developed when the grant program was established, and that documentation must clearly explain what was considered in the process of selecting and approving recipients of the grant.

Figure 3D shows the strengths and the areas for improvement we identified in the grant application process across the 8 grant programs we assessed.

Figure 3D Strengths and areas for improvement in grant application processes

Applying for a grant

Promote grant programs to applicants effectively

Application forms and documentation are easy to use and understand

Process to select applicants is transparent and based on merit

Strengths identified

- Grant programs were appropriately promoted to potential applicants.
- Grants were consistently assessed against the published guidelines.

Areas for improvement

- Providing better complaints and appeal processes.
- Managing conflicts of interest to improve the transparency of application assessment.
- Automating eligibility checking.

Source: Compiled by the Queensland Audit Office from our maturity model assessment of 8 grant programs.

In this section, we have explored the areas in which the departments need to improve. Automation of processes can make a big difference to the efficiency with which departments process applications.

Departments could automate their eligibility and assessment processes

All grant programs we assessed had strategies to promote their programs to potential applicants, and all grants were consistently assessed against the published guidelines. However, the efficiency of the assessment process varied due to the degree of automation involved.

One example of better practice involved a grants management system that allowed applicants to submit their application online. Certain fields such as Australian Business Numbers and addresses were validated by the system through the application process. Compliance and licence checks were also performed against information provided by the Office of Fair Trading. Only eligible applications were then assessed by a grants officer against the selection criteria to determine which applications best met the criteria. This was consistently documented on an assessment form within the system. Information was automatically extracted from the system for analysis and reporting to a moderation panel.

The learnings from this department would be of real benefit to others.

Avoiding conflicts of interest in staff, and managing complaints from applicants

Departments can build confidence in the selection process by ensuring they appropriately manage potential conflicts of interest. Employees should avoid conflicts of interest (or even a perception of them) to maintain the integrity of grants management. These conflicts can arise when an employee's interests outside of work (for example, their family relationships, business interests, hobbies, or volunteering) overlap with grants they may be involved in assessing, approving, or managing.



Overall, we found the management of conflicts of interest for the 8 grant programs we assessed was good. However, some departments could improve by reinforcing training and guidelines in this area. To strengthen the overall integrity of the process, conflicts of interest could also be considered for all employees involved in the grants management process – not just for the selection panel members, as is the case in some departments now.

As with managing potential conflicts of interest, effective complaints management supports the integrity of the selection process. A good complaints management system allows applicants to raise concerns and for them to be addressed transparently.

One program uses an online form to send information via the complaints management system to the responsible officers to promptly review and respond. However, 2 programs had no direct method to lodge a complaint or start an appeal process about grants. Instead, they relied on general department-wide complaint processes.

Complaints and appeal processes should be easy to access and should deliver a prompt response to applicants who are appealing against decisions or processes.

Approving grants and making payments

The approval process releases public monies to grant recipients. Appropriate controls must be in place to ensure an authorised financial delegate makes the payment for the right reasons and the purposes for which it was intended.

Figure 3E shows the strengths and the areas for improvement we identified in the grant approval process across the 8 grant programs we assessed.

Figure 3E
Strengths and areas for improvement in grant approval processes

Approving grants and making payments

Approvals are impartial, defensible, and transparent

Grant agreements are sufficiently clear on the roles and responsibilities of the department and recipient

Grant payments and systems follow financial delegation policies

Strengths identified

- Grant approvals processes were generally robust, although in some instances, agencies needed to revise delegations. This has since occurred.
- Grants that departments approved were the same as those they had assessed as best meeting the criteria.

Areas for improvement

• Automating workflows and approval processes.

Source: Compiled by the Queensland Audit Office from our maturity model assessment of 8 grant programs.

We found all of the grants we reviewed were awarded in line with agencies' assessment of who best met the criteria.

In a previous report – *Awarding of sports grants* (Report 6: 2020–21) – we discussed the role of the minister in the grant process. Since then, we have found that other agencies also had some confusion about this role, so we have briefly discussed it here.

Recognising the role of the minister in grants

The Financial Accountability Act 2009 and Queensland Treasury's Financial Accountability Handbook require financial approval to rest with the director-general of a department or their delegate (a public service employee).



In our report, *Awarding of sports grants* (Report 6: 2020–21), we explained the minister's role in the grant process. In brief, the minister may be involved in starting a grant program, giving feedback on the design of the program, and ensuring the department's operations are aligned with government policy. However, all grants require financial approval from the director-general or their delegate.

Following our report, all departments reviewed their financial delegations. A small number identified that ministers had been incorrectly granted a financial delegation to approve payments. These delegations have since been revised.

Using automation for recording and approving grants

Across the grant programs we assessed, 4 different information technology systems were used for grants management, and one program used a spreadsheet. One system, that was used for 3 programs, did not interface with the finance system, so grants needed to be entered and approved separately in the finance system. This lack of automation results in duplication of processes. It also increases the risk that incorrect grant payments will be made.

Three of the departments used grants management systems that allowed for approval and payment of grants. These systems only allowed employees with the correct delegation to approve grants. This is a much more efficient process, with less risk of error. Other departments have since been moving to more automation in their grant recording and approval processes.

Acquitting how grants are spent

Grant acquittals are the mechanism by which recipients:

- · provide evidence that they have used grant funds appropriately
- · report on the key milestones and objectives they have achieved.

Figure 3F shows the strengths and the areas for improvement we identified in the grant acquittal process across the 8 grant programs we assessed.

Figure 3F Strengths and areas for improvement in acquitting how grants are spent

Acquitting how grants are spent

Grant funding is acquitted against the approved purpose

Strengths identified

- Agencies' grant acquittal processes addressed the risks in their grant programs.
- The acquittal process of some grant programs was automated and used data analytics to flag exceptions requiring further scrutiny.

Areas for improvement

 Online submission of acquittal information, as this increases ease of submission by grant recipients and analysis by grants compliance teams.

Source: Compiled by the Queensland Audit Office from our maturity model assessment of 8 grant programs.

Acquittal processes addressed the risks in grant programs

Acquittal processes should reflect the risks associated with a grant program. For example, a grant to construct a specific asset by a specified date is likely to need a regular acquittal process to provide updates on progress and milestones. However, a grant for financial support during an extreme event like a pandemic may be used for broad purposes (for example, for business operating expenses), so extensive acquittal processes might not be needed.



To achieve appropriate accountability, the following aspects should be considered when designing a grant acquittal process:

Compliance The size and complexity of the grant will determine the extent of information required

to ensure milestones have been achieved and funding has been used appropriately,

in accordance with the grant agreement.

Performance How individual grant recipients will contribute to the overall objectives of the grant

program will inform the nature of the information required to be provided.

Timeliness The timing of grant activity and payments will determine how frequently information

needs to be provided. Regular monitoring ensures grant delivery remains in line with the grant agreement. It allows the department to take timely remedial action when

required, before any further payments are made.

Cost The cost to the recipient of providing this information, as well as the cost to the

department in monitoring this information, must be understood and balanced with the outcomes intended to be achieved from the grant, the risks identified, and the degree of accountability required. Where possible, existing reporting or standardised

templates with online functionality should be used to minimise costs.

Poorly designed acquittal processes can be costly for grant recipients to comply with and department employees to administer. For smaller grants, the cost can outweigh the benefit.

The grant programs we assessed balanced the size and risk of the program with the extent of acquittal reporting required to be provided by recipients.

Our experience with other grant programs indicates this is not always the case. This can result in a lack of evidence being obtained to confirm compliance with the grant agreement before making further payments, or in contract variations to extend milestones and reporting deadlines – both of which should be avoided.

Agencies could automate their monitoring of grant funding more

We found grant acquittal processes varied significantly – ranging from detailed checking of extensive reports to having highly automated processes with analytics used to flag exceptions for further investigation by a specific compliance team.

Two of the 5 departments had very manual processes for following up outstanding acquittals and checking them once they had been received. This is very costly and time consuming, and can prevent an agency from acting early to identify and address potential problems in the delivery of a grant program.

Acquittals that were able to be submitted online by applicants were generally complete and provided on time. They were also more easily monitored and analysed for exceptions by agencies. This represents the biggest opportunity for government to invest in processes that over time will be more efficient and therefore less costly, while achieving improved outcomes from grant funding.

Recommendation 7

All departments should enhance the acquittal of grants

We recommend all departments enhance the acquittal of grants by:

- assessing if existing acquittal processes address the risks in the grant program
- implementing online systems for recipients to submit grant acquittals
- automating the monitoring of grant acquittals and of outstanding deliverables
- obtaining sufficient evidence to demonstrate if the grant was used according to the funding agreements before making further instalments.



Monitoring and evaluating grant program performance

Grants management teams provide reports to management to allow them to assess the progress and effectiveness of grant programs, and determine whether outcomes and milestones are being achieved in line with the grant agreements.

Post-implementation evaluations of grant programs provide an opportunity to build on what worked well and to improve benefits and value-for-money outcomes in future. Queensland Treasury's *Queensland Government Program Evaluation Guidelines* provide the following examples of evaluation questions:

- To what extent was the program effective in achieving intended outcomes?
- To what extent can outcomes be uniquely attributed to the program?
- Do outcomes represent value for money?
- · How equitably and efficiently were benefits distributed among stakeholders?

Figure 3G shows the strengths and the areas for improvement we identified in the grant reporting and evaluation process across the 8 grant programs we assessed.

Figure 3G Strengths and areas for improvement in grants monitoring and evaluation processes

Monitoring and evaluating grant program performance

The right information is provided to the right people at the right time

Reports on grant programs are made against planned outcomes

Grant programs are evaluated for their efficiency and effectiveness

Strengths identified

- Agencies reviewed grant programs (including use of internal audit) and applied their learnings to subsequent funding rounds.
- Agencies monitored program status and expenditure against budget.
- More mature systems included dashboards to provide concise information in a timely manner.

Areas for improvement

- Including efficiency and effectiveness metrics in performance measures.
- Expanding management reporting beyond financial impacts.

Source: Compiled by the Queensland Audit Office from our maturity model assessment of 8 grant programs.

Reviews of programs have been performed, but learnings have not been shared

Three of the programs we assessed as having an average overall rating of 'integrated' had been reviewed by internal audit, and the agencies that administer them had taken action to implement the recommendations made. In doing so, they strengthened the grants management processes they used for future funding rounds.

This is an advantage of grant programs that operate over a longer period, as they are able to continuously improve the efficiency and effectiveness of their processes. But learnings from these reviews could be better shared. Even within these agencies, the recommendations have not been widely shared and adopted across the other grant programs they manage.



Performance measurement and reporting could be more robust

All grant programs used a range of metrics (such as applicant numbers, budget spent, or the number of jobs created) to measure their performance. However, in some instances, the performance information was limited and did not objectively assess the efficiency and effectiveness of the performance of the grant program. Instead, there was a heavy emphasis on monitoring the number of grants paid, or budget spent to date. These are activity measures that provide basic information about a department's delivery of a grant program, but not on its performance, the performance of the recipient, or the grant program outcomes.

Reports were provided regularly to decision-makers, and some departments used dashboards to provide concise and timely information. But most grant programs did not have measures to help them monitor the progress made towards their targets on a regular basis. This means departments would only know if the milestone deliverables and objectives of the grant were not going to be achieved when it was too late.

A lack of strong key performance measures reflects weaknesses in establishing grant programs. The measures need to be clearly outlined before the program starts. Otherwise, it can be difficult to objectively assess performance at the end.

Improved performance monitoring could enable benchmarking of similar programs across government. This could provide more and better information for decisions about funding allocations and whether programs should be discontinued or modified.

All agencies have established efficiency targets in their service delivery statements (which provide financial and non-financial information for the annual state budget). However, only some agencies have a specific efficiency measure for grants management due to the important role grants play in their delivery of services.

For example, in 2020–21, the Department of Employment, Small Business and Training introduced a consistent efficiency measure for employment and small business service areas, with respective targets of \$103.80 and \$130.60 administrative cost per \$1,000 of program support. Other agencies could consider a similar measure with large grant programs.

Recommendation 8

All departments with significant grant programs should develop and implement stronger key performance measures to better monitor grant program performance and outcomes

We recommend all departments with significant grant programs ensure they develop and periodically monitor key performance metrics to measure:

- · their performance in delivering a grant program
- the achievement of milestones and deliverables by grant recipients
- the grant program's ability to achieve outcomes.

For similar programs across government, consistent performance metrics should be developed, to enable benchmarking across government. This will support ongoing improvements in the efficiency and effectiveness of grant programs.



Appendices

A.	Entity responses	27
B.	How we prepared this audit brief	38



A. Entity responses

As mandated in Section 64 of the *Auditor-General Act 2009*, the Queensland Audit Office gave a copy of this report with a request for comments to the:

- · Treasurer and Minister for Trade and Investment
- Under Treasurer, Queensland Treasury
- Deputy Premier, Minister for State Development, Infrastructure, Local Government and Planning and Minister Assisting the Premier on Olympics Infrastructure
- Director-General, Department of State Development, Infrastructure, Local Government and Planning
- · Minister for Education, Minister for Industrial Relations and Minister for Racing
- Director-General, Department of Education
- Minister for Employment and Small Business and Minister for Training and Skills Development
- Director-General, Department of Employment, Small Business and Training
- Minister for the Environment and the Great Barrier Reef and Minister for Science and Youth Affairs
- Director-General, Department of Environment and Science
- Minister for Tourism, Innovation and Sport and Minister Assisting the Premier on Olympics and Paralympics Sport and Engagement
- · Director-General, Department of Tourism, Innovation and Sport.

We also provided a copy of the report, with the option of providing a response, to the:

- Premier and Minister for the Olympics
- Director-General, Department of the Premier and Cabinet
- Chair, Queensland Reconstruction Authority
- · Chair, Queensland Rural and Industry Development Authority
- · accountable officers of core departments.

This appendix contains the detailed responses we received.

The heads of these entities are responsible for the accuracy, fairness, and balance of their comments.



Comments received from Under Treasurer, Queensland Treasury



Queensland Treasury

Our Ref: 02487-2022

Mr Brendan Worrall Auditor-General Queensland Audit Office PO Box 15396 CITY EAST QLD 4002

Email: QAO.Mail@qao.qld.gov.au

Dear Mr Worrall

Thank you for your email of 15 June 2022 about the proposed report *Improving grants management*.

It is pleasing to note that, across the sector, the management of grants has improved. That said, there are always opportunities for further improvements.

I note the recommendations directed to Queensland Treasury, and agree in-principle with your proposals. We will endeavour to implement practicable solutions to the issues you have raised in consultation with relevant stakeholders. Detailed responses are contained in the attachment to this letter.

If you require any further information, please contact

who will be pleased to assist.

Yours sincerely

Leon Allen Under Treasurer

517 12022

Encl. (1)

1 William Street GPO Box 611 Brisbane Queensland 4001 Australia Telephone +617 3035 1933 Website www.treasury.qld.gov.au ABN 90 856 020 239



Responses to recommendations



Queensland Treasury

Improving grants management

Response to recommendations provided by Leon Allen, Under Treasurer, Queensland Treasury on 6 July 2022.

	Recommendation	Agree/ Disagree	Timeframe for implementation (Quarter and financial year)	Additional comments
1.	We recommend Queensland Treasury reassess the costs and benefits of developing an interactive dashboard for the public using the Queensland Government Investment Portal – Expenditure Data. The interactive dashboard could then be monitored to better understand the information needs of users and what data should be collected and published in the future.	Agree in- principle	Q2, 2022-23	Treasury will explore opportunities to engage with current and potential new users to determine their needs. If this engagement indicates that users would find a dashboard of benefit, Treasury will consider what dashboards could be created with the data available.
2.	Queensland Treasury should update the instructions sent to agencies on preparing the grant information to require agencies to explain why mandatory information has not been provided for some grants. Examples of appropriate exclusions should be included in the instructions. The explanation should then be published with the grant information.	Agree	Q3, 2022-23	To enable agencies to provide explanations, another column can be added in the spreadsheet. Agencies will be directed, in the instructions, to use this additional field to provide an explanation as to why they have not provided a recipient name. It is proposed that this be pre-set (e.g. commercial-in-confidence) so as to ensure that information provided does not compromise any confidentiality that needs to be maintained.



Comments received from Acting Director-General, Department of State Development, Infrastructure, Local Government and Planning



State Development, Infrastructure,

Our ref: MC22/2446

5 JUL 2022

Mr Brendan Worrall Auditor-General Queensland Audit Office qao@qao.qld.gov.au

Dear Mr Worrall

Thank you for your email of 15 June 2022 to the Honourable Steven Miles MP, Deputy Premier, Minister for State Development, Infrastructure, Local Government and Planning and Minister Assisting the Premier on Olympics Infrastructure about your proposed report to Parliament entitled *Improving Grants Management*. The Deputy Premier has asked me to respond on his behalf on this occasion.

I welcome Recommendation 5 directed to the Department of State Development, Infrastructure, Local Government and Planning (DSDILGP) for my department to lead improvements in grants management.

I am pleased to report that a DSDILGP led project is already underway in this lead capacity, which includes use of an Advisory Group of Deputy Directors-General across government, with a focus on agencies that support the industry to develop grant programs. This will be the focus of their work, however learnings, improvements or artefacts created will be shared with all agencies to see if and how they can be adopted by social services grants providers too.

The next steps for this grant maturity project will include the definition of an overall project plan to address your recommendation and will incorporate process, technology and capability improvements identified in your report.

I also note your recommendations with improvement areas for all departments. DSDILGP will undertake activities to achieve their intent within our own grant maturity development and timing.

If you require any further information, please contact

in the Department of State Development,

Infrastructure, Local Government and Planning,

Yours sincerely

Natalie Wilde

Acting Director-General

1 William Street Brisbane Queensland 4000 PO Box 15009 City East Queensland 4002 **Telephone** 13 QGOV (13 74 68)

Website www.statedevelopment.qld.gov.au

ABN 29 230 178 530



Comments received from Director-General, Department of Education



Office of the Director-General

Department of Education

0 5 JUL 2022

Mr Brendan Worrall Auditor-General Queensland Audit Office Email: gao@qao.qld.gov.au

Dear Mr Worrall

Thank you for your emails dated 15 and 24 June 2022 providing a copy of your proposed Audit report on Improving Grants Management (the Report).

I appreciate the opportunity to review the Report and I thank you and your team for your collaborative approach.

The Report provides valuable information and the Department of Education will focus and work with other agencies to continue to strengthen and improve the management of grants. The department accepts and supports the recommendations of the Report and will continue to engage with Queensland Audit Office as we monitor the implementation of the Report's recommendations.

If you or your team require further information or assistance, please contact

I look forward to continuing to work collaboratively with the Queensland Audit Office.

Yours sincerely

800

MICHAEL DE'ATH Director-General

Ref: 22/403994

1 William Street Brisbane Queensland 4000 Australia PO Box 15033 City East Queensland 4002 Australia Tolephone +61 7 3034 4754 Facsimile +61 7 3034 4769 Website www.qed.qld.gov.au

ABN 76 337 613 647



Comments received from Director-General, Department of Employment, Small Business and Training



Department of Employment, Small Business and Training

Our ref: 01232/22

Queensland Audit Office Email: qao.mail@qao.qld.gov.au

Dear

Thank you for your email dated 15 June 2022 regarding your proposed report to Parliament - *Improving grants management*.

The Department of Employment, Small Business and Training (DESBT) has considered all recommendations in the audit report and supports the identified opportunities for improvements and efficiencies in grant management.

Since 2020, the Department of Employment, Small Business and Training (DESBT) has actively participated in the Queensland Audit Office's grant management maturity model in relation to the Skilling Queenslanders for Work (SQW) and Back to Work programs with both assessed as part of the audit report.

DESBT will continue to focus on best practice grants management and will use the findings in the report and recommendations as the agency delivers grants and support programs.

Should you require any further information, please contact

Yours sincerely

Warwick Agnew Director-General

5,7,22

1 William Street Brisbane Queensland 4000 Australia PO Box 15483 City East Queensland 4002 Australia

ABN 84 375 484 963



Comments received from Director-General, Department of Environment and Science



Department of Environment and Science

Our Ref: CTS 10386/22 Your Ref: PRJ03570

29 June 2022

Mr Brendan Worrall Auditor-General Queensland Audit Office PO Box 15396 CITY EAST QLD 4002

Dear Mr Worrall

Thank you for your email of 15 June 2022 regarding the Improving Grants Management proposed report to Parliament.

Following a review of the report, I accept its findings and recommendations and thank you for the opportunity to provide comment. The report provides useful information that the Department of Environment and Science (the department) will use to focus on further improving the quality of management of grants processes, providing clearer information about grants and measuring grants programs more effectively.

Should your officers require any further information, they may contact

Yours sincerely

Jamle Merrick
Director-General

1 William Street Brisbane GPO Box 2454 Brisbane Queensland 4001 Australia Telephone + 61 7 3338 9304 Website <u>www.des.qld.qov.au</u> ABN 46 640 294 485



Comments received from Director-General, Department of Tourism, Innovation and Sport

Please quote: Your ref: Contact officer: Contact phone: CTS 10400/22 PRJ03570



Department of Tourism, Innovation and Sport

4 July 2022

Mr Brendan Worrall Auditor-General Queensland Audit Office qao@qao.qld.gov.au

Dear Mr Worrall

Thank you for your email of 15 June 2022, providing a copy of your proposed report to Parliament titled *Improving grants management* (the report).

I acknowledge your request that the Department of Tourism, Innovation and Sport (DTIS) provide a formal response which will form part of your final report to the Queensland Parliament in July 2022. DTIS appreciates the opportunity to contribute to this significant and important piece of work.

An officer level review across DTIS has been undertaken on the proposed report, and feedback has been provided to the Queensland Audit Office (QAO) and incorporated into the final report. I thank you and your team for your collaborative approach. DTIS accepts the recommendations of the report and will continue to monitor, address and implement the recommendations. The report contains valuable information that DTIS will focus on for whole of department grant governance.

Should your officers require any further information, please have them contact

DTIS looks forward to seeing the published report in the coming weeks and continuing to work collaboratively with the QAO.

Yours sincerely

John Lee Director-General

Level 34, 1 William Street BRISBANE QLD 4000 PO Box 15168 CITY EAST QLD 4002 Telephone +61 7 3333 5122 Website www.dits.qid.gov.au ABN 83 481 966 722 (Tourism and Innovation) ABN 49 536 543 548 (Sport and Recreation)



Comments received from Director-General, Department of Transport and Main Roads

Our ref: DG43259

Your ref: PRJ03570

28 JUN 2022

Mr Brendan Worrall Auditor-General Queensland Audit Office



Office of the Director-General

Department of Transport and Main Roads

Dear Mr Worrall

Thank you for your email of 15 June 2022 regarding the Queensland Audit Office's proposed report to Parliament titled Improving grants management.

The Department of Transport and Main Roads (TMR) has a mature-control environment established to manage our grants processes and is committed to monitoring and strengthening controls that mitigate key risks across the department.

While TMR was not specifically part of this audit, I note that of the eight recommendations contained within this report, five will require some action from TMR. Within TMR, we have a strong culture of continuous business improvement and as such, we will assess our performance against these recommendations and report the results to our Audit and Risk Committee within the 2022–23 Financial Year.

I appreciate the opportunity to provide feedback on the findings and recommendations in this proposed report.

If your officers require further information, I encourage them to contact

I trust this information is of assistance.

Yours sincerely

Neil Sals.

Neil Scales Director-General Department of Transport and Main Roads

1 William Street Brisbane GPO Box 1549 Brisbane Queensland 4001 Australia Telephone +61 7 3066 7316 Website www.tmr.qld.gov.au ABN 39 407 690 291



Comments received from Director-General, Department of the Premier and Cabinet



For reply please quote: OFV/WT - TF/22/11019 - DOC/22/110610

Department of the **Premier and Cabinet**

Mr Brendan Worrall Auditor-General Queensland Audit Office qao@qao.qld.gov.au

Dear Mr Worrall

Thank you for your email of 15 June 2022 seeking feedback on your draft report to Parliament, Improving grants management, which provides insights into Queensland Government grant programs.

The Department of the Premier and Cabinet (DPC) appreciates the opportunity to review this draft report.

DPC adopts the principles in Queensland Treasury's *Financial Accountability Handbook: Volume 6 Grant Management*, which is outlined in section 11.6 of DPC's *Financial Management Practice Manual.* This advice addresses grant program design, program administration, program evaluation and analysis.

While DPC does not maintain a central register of grant programs, it does use a common grant administration system, SmartyGrants, to administer all of its grant programs. SmartyGrants is maintained and updated by individual business units administering grant programs. All grant programs are processed through DPC's central finance system, SAP, and DPC also publishes grant data annually through the GIP process.

While risk assessment is noted as part of the process undertaken for grant management, risks associated with grant programs may also be documented on DPC's risk registers to ensure risk assessments are undertaken, documented and regularly reviewed.

DPC does not have any specific comments to provide about the content of the draft report. Once the final report is tabled, DPC will consider how best to implement the proposed recommendations and continue to improve its existing grant processes, such as those administered by the Office for Veterans.

1 William Street Brisbane PO Box 15185 City East Queensland 4002 Australia Telephone 13 QGOV (13 74 68) Website www.premiers.qld.gov.au ABN 65 959 415 158



Again, thank you for the opportunity to review the draft report and I look forward to seeing the final report.

Yours sincerely

Rachel Hunter
Director-General

12/7/22

B. How we prepared this audit brief

About this audit brief

The purpose of this audit brief was to provide insights into where Queensland Government grants go. We also assessed the strengths and weaknesses of the internal controls (people, systems, and processes) used by 5 departments in managing 8 grant programs. We selected the departments based on the size and risks of the grants they manage.

Audit scope and methods

In assessing the 8 grant programs against our grants management maturity model, we:

- conducted interviews with staff from relevant entities to understand their grants management processes
- reviewed relevant documents, including guidelines for grant programs, policies and procedures for grants management processes, risk registers, action plans, and performance reports
- examined evidence of grant assessments, approvals, and acquittals.

We have presented the *Queensland Government Investment Portal – Expenditure Data* gathered for this information brief on an interactive map of Queensland on our website. This allows a reader to explore and compare regional information on grants, as well as demographic information we consider relevant to understand the local context.

We sourced the *Queensland Government Investment Portal – Expenditure Data* from the Queensland Government's Open Data website. We have undertaken data cleansing to classify each grant into a sector and recipient type using the information provided by funding agencies. We have also performed limited data cleansing over recipient names to ensure these are spelt consistently, and we can accurately count the number of grant recipients.

We have not undertaken a full evaluative audit to examine the efficiency and effectiveness of grants management processes at all 19 departments and the Queensland Reconstruction Authority that disclose grant funding on Open Data.

As a result, we have not provided a conclusion under the auditing standards. Instead, we have analysed available information and presented relevant facts and recommendations.

Entities subject to the audit

We analysed grant expenditure data from 20 government departments and a statutory body. We also examined the grants management processes at 5 of the departments. The entities and grant programs are:

- Department of Aboriginal and Torres Strait Islander Partnerships (abolished on 12 November 2020)
- · Department of Agriculture and Fisheries
- Department of Children, Youth Justice and Multicultural Affairs (renamed on 12 November 2020) including grants paid by the former Department of Youth Justice (which was abolished on 12 November 2020)
- Department of Communities, Housing and Digital Economy (renamed on 12 November 2020)



- Department of Education
 - Grant program: Queensland Kindergarten Funding Scheme
- · Department of Employment, Small Business and Training
 - Grant program: Back to Work
 - Grant program: Skilling Queenslanders for Work
- Department of Energy and Public Works (established on 12 November 2020)
- Department of Environment and Science
 - Grant program: Regional Recycling Transport Assistance Package
- Department of Justice and Attorney-General
- Department of Regional Development, Manufacturing and Water (renamed on 12 November 2020)
- Department of Resources (renamed on 12 November 2020)
- Department of Seniors, Disability Services and Aboriginal and Torres Strait Islander Partnerships (renamed on 12 November 2020)
- Department of State Development, Infrastructure, Local Government and Planning (renamed on 12 November 2020)
 - Grant program: Jobs and Regional Growth Fund
- Department of the Premier and Cabinet
- Department of Tourism, Innovation and Sport (renamed on 12 November 2020)
 - Grant program: Growing Tourism Infrastructure Fund
 - Grant program: Active Restart Infrastructure Recovery Fund
 - Grant program: Ignite Ideas Fund
- Department of Transport and Main Roads
- · Queensland Fire and Emergency Services
- · Queensland Health
- Queensland Police Service
- Queensland Reconstruction Authority (statutory body)
- Queensland Treasury.



qao.qld.gov.au/reports-resources/reports-parliament qao.qld.gov.au/contact-us

T: (07) 3149 6000 E: qao@qao.qld.gov.au W: www.qao.qld.gov.au 53 Albert Street, Brisbane Qld 4000 PO Box 15396, City East Qld 4002

